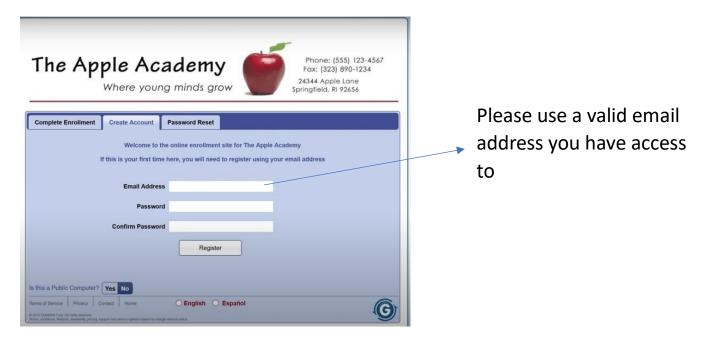
GradeLink New Enrollment Application Guide for NEW Students

New families that would like to Enroll their children at Al Wali Academy for the upcoming 2023-2024 school year can do so through the New Enrollment link below.


Step 1: Prospective parents can click on the link below and create a registration account using a valid email address and password, then click Register.

https://secure.gradelink.com/3276/enrollment



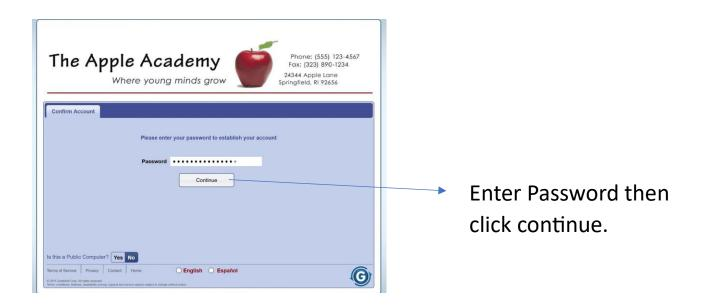
Step 2:

Families will then receive a confirmation email at the email address they used to create their registration account. Please open the email and click the blue button that states "click here to confirm your account"



Step 3:

The confirmation email will prompt you back to the gradelink website where you will reenter your password and your account will be activated.



Step 4:

Gradelink will prompt you to a message that states account is activated, click continue. You will then be prompted to log in using your registration account information you have just created. Once logged in, fill out new enrollment application and click submit.

